APNIC Training

Internet Routing Registry

20 July 2009 - Chennai, India

In conjunction with





Introduction

- Presenters
 - Champika Wijayatunga
 - Team Leader (Training)
 - champika@apnic.net



Objectives

- To provide an introduction to the APNIC Routing Registry
 - Explain basic concepts of the global RR
 - Outline the benefits of the APNIC Routing Registry
- NOT to:
 - Teach basic routing
 - Explain Internet resource policy and procedures
 - Provide advise on network configuration

APNIC 🖉



Internet Routing Registry

Overview

Overview

- APNIC database recap
- What is IRR?
- Why use an IRR?
- APNIC database and the IRR
- Using the Routing Registry
- Benefit of using IRR
- Using RPSL in practice





APNIC database recap

APNIC database

- Public network management database
 - APNIC whois database contains:
 - Internet resource information and contact details
 - APNIC Routing Registry (RR) contains:
 - routing information
- APNIC RR is part of IRR
 - Distributed databases that mirror each other

APNIC 📀

Database object

- An object is a set of attributes and values
- Each attribute of an object...
 - Has a value
 - Has a specific syntax
 - Is mandatory or optional
 - Is single- or multi-valued
- Some attributes ...
 - Are primary (unique) keys
 - Are lookup keys for queries
 - Are inverse keys for queries
 - Object "templates" illustrate this structure

🖉 APNIC

Person object example

- Person objects contain contact information

person:	Ky Xander		
address:	ExampleNet Service Provider		
address:	2 Pandora St Boxville		
address:	Wallis and Futuna Islands		
country:	WF		
phone:	+680-368-0844		
fax-no:	+680-367-1797		
e-mail:	kxander@example.com		
nic-hdl:	KX17-AP		
mnt-by:	MAINT-ENET-WF		
changed:	kxander@example.com 20020731		
source:	APNIC		

Querying whois db

- Unix
 - Whois –h whois.apnic.net <lookup key>
 - E.g. whois -- h whois.apnic.net whois AS2000
- Whois web interface
 - http://www.apnic.net/apnic-bin/whois.pl
- Keys for querying
 - Primary key, other lookup keys
 - E.g. whois EX91-AP
 - Inverse key "-i {attribute} {value}"
 - E.g. whois -i mnt-by MAINT-EXAMPLE-AP
- APNIC whois db query options:
 - <u>http://www.apnic.net/db/search/all-options.html</u>

Advanced database queries

- Flags used for inetnum queries

None find exact match

- I find one level less specific matches
- L find all less specific matches
- m find first level more specific matches
- M find all More specific matches
- x find exact match (if no match, nothing)
- d enables use of flags for reverse domains
- r turn off recursive lookups

Database update process

- Update transactions
 - Create a new object
 - Change an object
 - Delete an object



Updates are submitted by email

• E-mail to: <a href="mailto:

 Email message contains template representing new or updated object

🖉 APNIC

Database protection

- Authorisation
 - "mnt-by" references a mntner object
 - Can be found in all database objects
 - "mnt-by" should be used with every object!
- Authentication
 - Updates to an object must pass authentication rule specified by its maintainer object

Authentication methods



- 'auth' attribute
 - Crypt-PW
 - Crypt (Unix) password encryption
 - Use web page to create your maintainer
 - PGP GNUPG
 - Strong authentication
 - Requires PGP keys
 - MD5
 - Available

📀 APNIC

Hierarchical authorisation

- 'mnt-by' attribute
 - Can be used to protect any object
 - Changes to protected object must satisfy authentication rules of 'mntner' object
- 'mnt-lower' attribute
 - Also references mntner object
 - Hierarchical authorisation for inetnum & domain objects
 - Creation of child objects must satisfy this mntner
 - Protects against unauthorised updates to an allocated range - highly recommended!

Prerequisite for updating objects

- Create person objects for contacts
 - To provide contact info in other objects
- Create a mntner object
 - To provide protection of objects
- Protect your person object

🖉 APNIC

What is an IRR?

What is a Routing Registry

- A repository (database) of Internet routing policy information
 - Autonomous Systems exchanges routing information via BGP
 - Exterior routing decisions are based on policy based rules
 - However BGP does not provides a mechanism to publish/communicate the policies themselves
 - RR provides this functionality
- Routing policy information is expressed in a series of objects

📀 APNIC

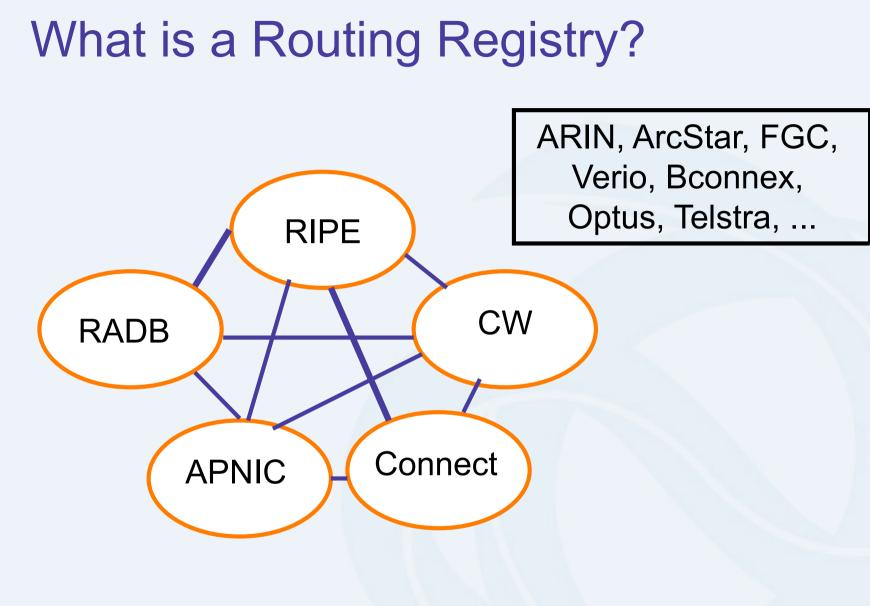
Routing registry objects

- Route, aut-num, inet-rtr, peering-set, ASset, rtr-set, filter-set
 - Each object has its own purpose
 - Together express routing policies
- More details covered later

📎 APNIC

What is a Routing Registry?

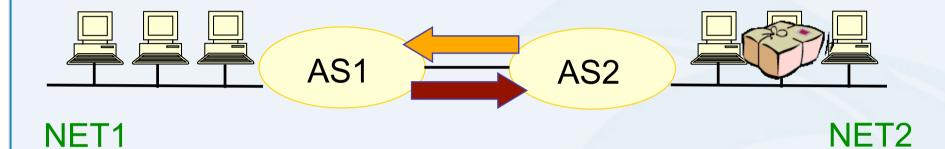
- Global Internet Routing Registry database
 - <u>http://www.irr.net/</u>
 - Uses RPSL
- Stability and consistency of routing
 - network operators share information
- Both public and private databases
 - These databases are independent
 - but some exchange data
 - only register your data in one database



IRR = APNIC RR + RIPE DB + RADB + C&W + ARIN + ...







In order for traffic to flow from NET2 to NET1 between AS1 and AS2:

AS1 has to announce NET1 to AS2 via BGP And AS2 has to accept this information and use it Resulting in packet flow from NET2 to NET1

Representation of routing policy (cont.)

In order for traffic to flow towards from NET1 to NET2: AS2 must announce NET2 to AS1 And AS1 has to accept this information and use it Resulting in packet flow from NET 1 to NET2

🖉 APNIC

What is routing policy?

- Description of the routing relationship between autonomous systems
 - -Who are my BGP peers?
 - Customer, peers, upstream
 - What routes are:
 - Originated by each neighbour?
 - Imported from each neighbour?
 - Exported to each neighbour?
 - Preferred when multiple routes exist?
 - What to do if no route exists?
 - What routes to aggregate?

📎 APNIC

APNIC 🖉

Why use an IRR?

Information to share

- Routes and AS objects give an abstract specification of the policy of an AS
 - Provides device independent view of routing policy
 - Neighbouring ASes can lookup, verify and understand the other party's policy
 - Provides a clear picture where this AS fits into the Internet

Information to share (cont.)

- Information if every AS registers its policy and routes....
 - a global view of routing policy could be mapped
 - This global picture has the ability to improve the integrity of global Internet routing
 - Provides LIR/ISP with a mechanism to find all possible paths between any two points in the Internet
- Provides a high level of abstraction

🔌 APNIC

Router configuration and network troubleshooting

- Router configuration
 - By using IRRToolSet
 - <u>https://www.isc.org/software/irrtoolset-485</u>
 - Extract information from IRR to create a router readable configuration file
 - Vendor independent
 - Protect against inaccurate routing info distribution
 - Verification of Internet routing
- Network troubleshooting
 - Easier to locate routing problems outside your network

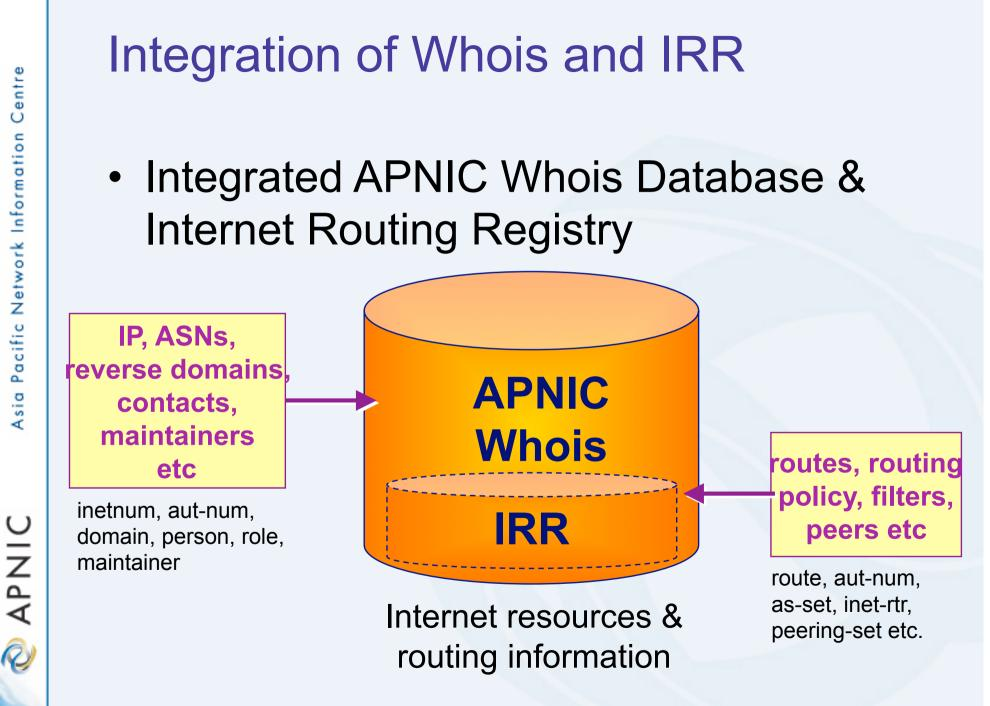
APNIC 📀



APNIC database and the IRR

APNIC Database & the IRR

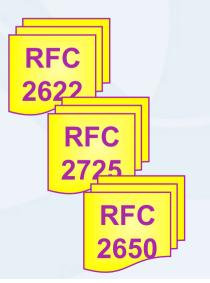
- APNIC whois Database
 - Two databases in one
- Public Network Management Database
 - "whois" info about networks & contact persons
 - IP addresses, AS numbers etc
- Routing Registry
 - contains routing information
 - routing policy, routes, filters, peers etc.
 - APNIC RR is part of the global IRR



RPSL



- Object oriented language
 - Based on RIPE-181
- Structured whois objects
- Higher level of abstraction than access lists
- Describes things interesting to routing policy:
 - Routes, AS Numbers ...
 - Relationships between BGP peers
 - Management responsibility
- Relevant RFCs
 - Routing Policy Specification Language
 - Routing Policy System Security
 - Using RPSL in Practice

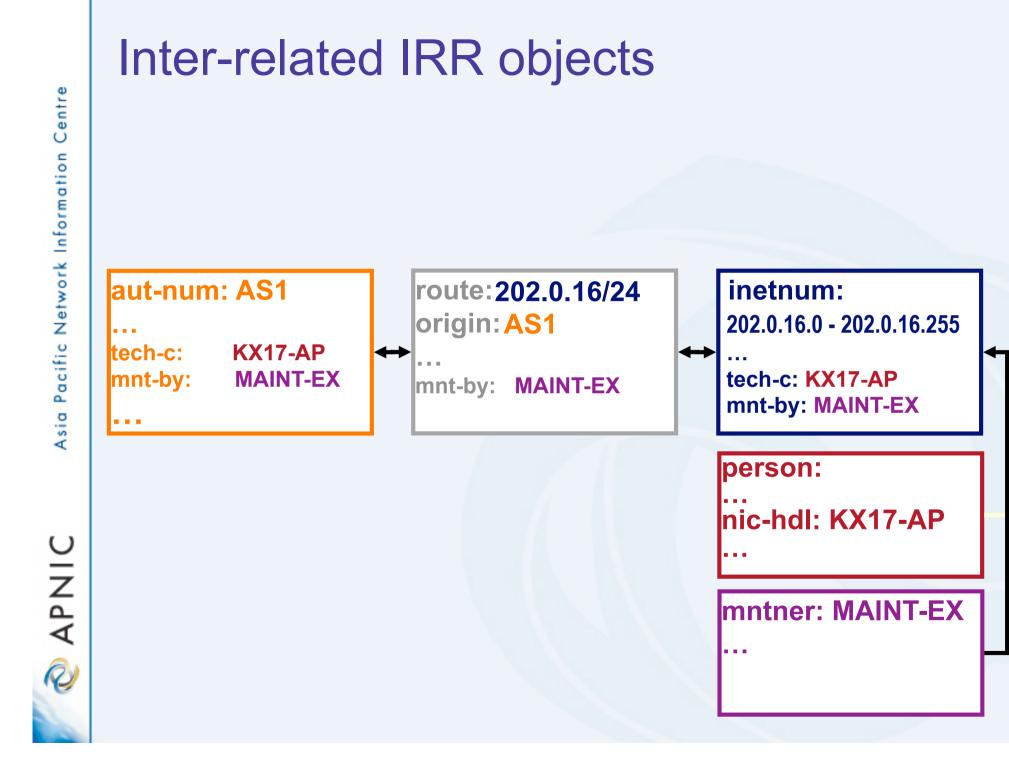


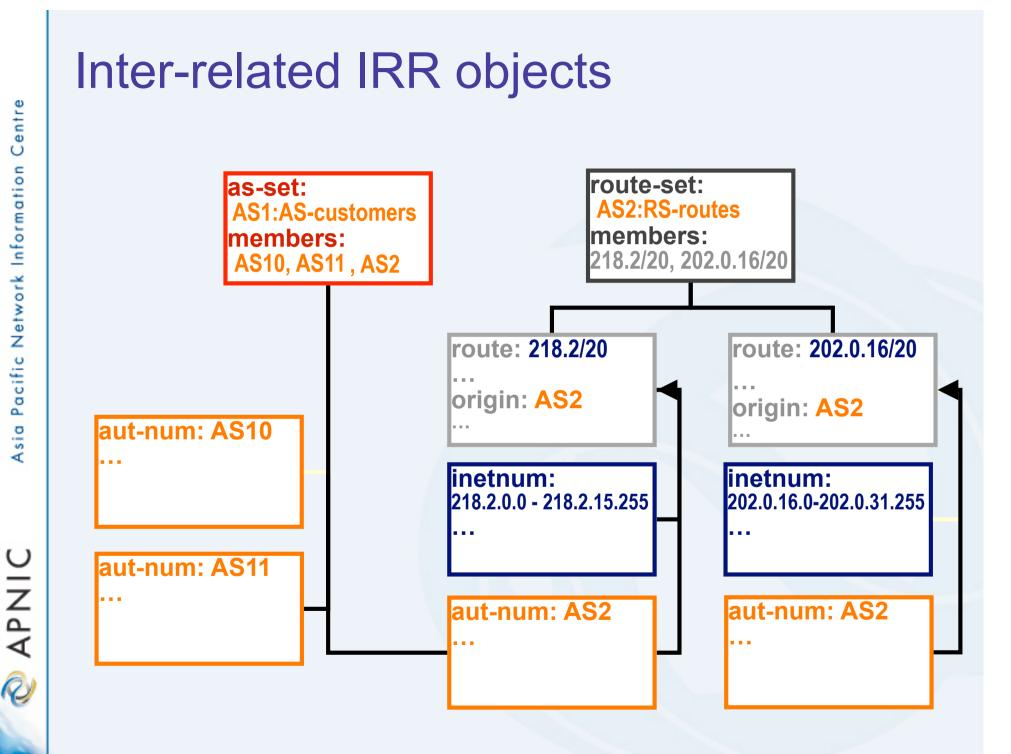
IRR objects

- route
 - Specifies interAS routes
- aut-num
 - Represents an AS. Used to describe external routing policy
- inet-rtr
 - Represents a router
- peering-set
 - Defines a set of peerings

- route-set
 - Defines a set of routes
- as-set
 - Defines a set of **aut-num** objects
- rtr-set
 - Defines a set of routers
- filter-set
 - Defines a set of routes that are matched by its filter

www.apnic.net/db/ref/db-objects.html





🖉 APNIC

Hierarchical authorisation

mnt-routes

-authenticates *creation* of route objects

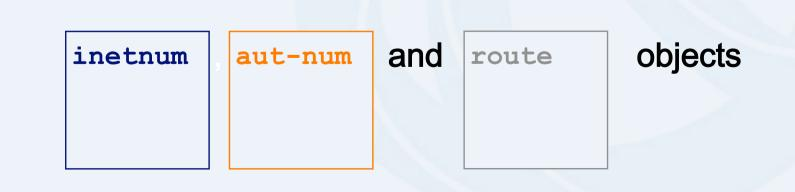
 creation of route objects must pass authentication of mntner referenced in the mntroutes attribute

– Format:

•	mnt-	routes	•
		LOUCCD	•

<mntner>

In:



inetnum:	202.137.181.0 - 202.137.196.255
netname:	SPARKYNET-WF
descr:	SparkyNet Service Provider
mnt-by:	APNIC-HM
mnt-lower:	MAINT-SPARKYNET1-WF
<pre>mnt-routes:</pre>	MAINT-SPARKYNET2-WF

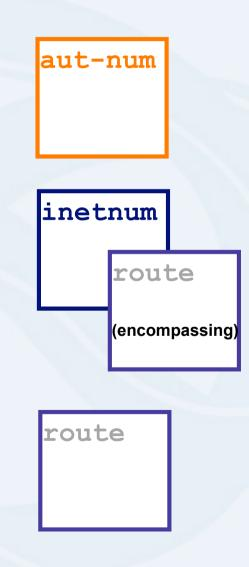
This object can only be modified by APNIC

Creation of more specific objects (assignments) within this range has to pass the authentication of MAINT-SPARKYNET

Creation of route objects matching/within this range has to pass the authentication of MAINT-SPARKYNET-WF

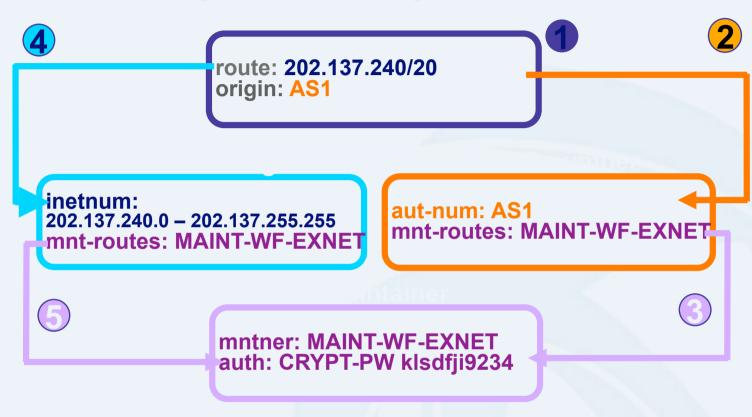
Creating route objects

- Multiple authentication checks:
 - Originating ASN
 - mntner in the mnt-routes is checked
 - If no mnt-routes, mnt-lower is checked
 - If no mnt-lower, mnt-by is checked
 - AND the address space
 - Exact match & less specific route
 - mnt-routes etc
 - Exact match & less specific inetnum
 - mnt-routes etc
 - AND the route object mntner itself
 - The mntner in the mnt-by attribute



APNIC 🖉

Creating route objects



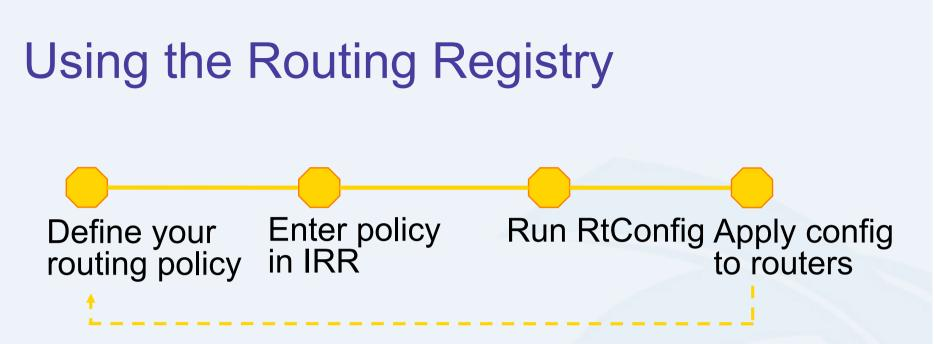
- 1. Create route object and submit to APNIC RR database
- 2. DB checks aut-num obj corresponding to the ASN in route obj
- 3. Route obj creation must pass auth of mntner specified in aut-num *mnt-routes* attribute.
- 4. DB checks inetnum obj matching/encompassing IP range in route obj
- 5. Route obj creation must pass auth of mntner specified in inetnum *mnt-routes* attribute.

APNIC

R

Benefit of using IRR





<u>Costs</u>

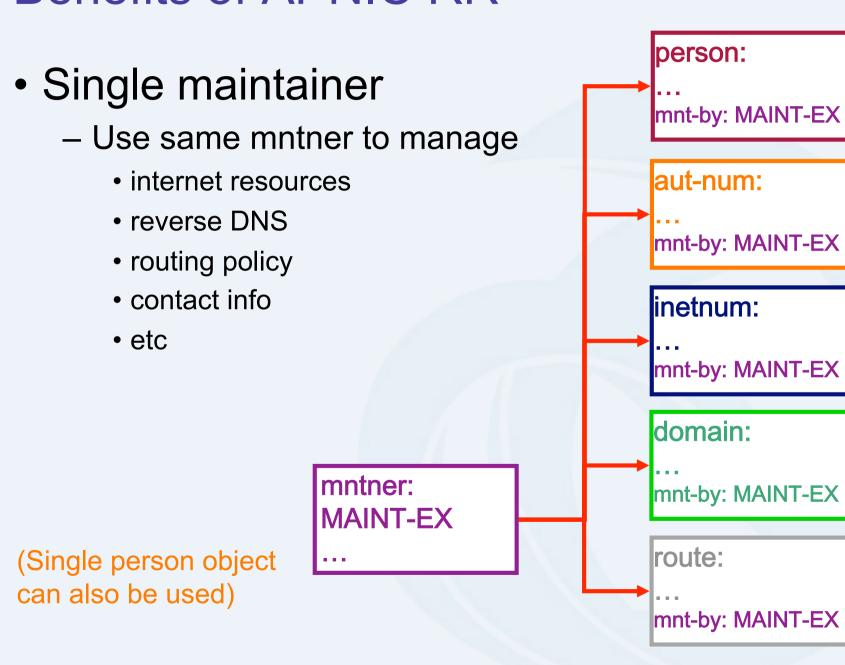
- Requires some initial planning
- Takes some time to define & register policy
- Need to maintain data
 in RR

Benefits

- You have a clear idea of your routing policy
- Consistent config over the whole network
- Less manual maintenance in the long run

APNIC

R

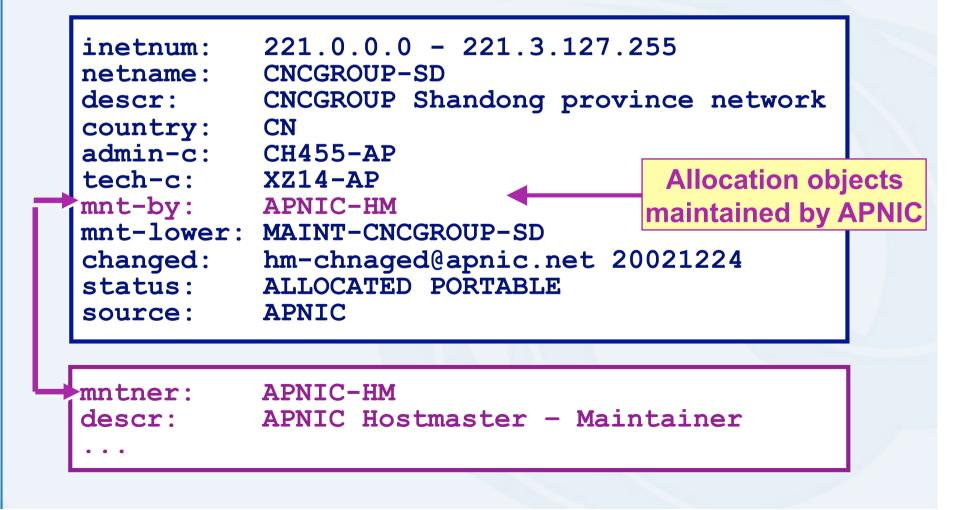


Benefits of APNIC RR



Benefits of APNIC RR

APNIC able to assert resources for a registered route within APNIC ranges.







Objects, syntax and semantics

Overview

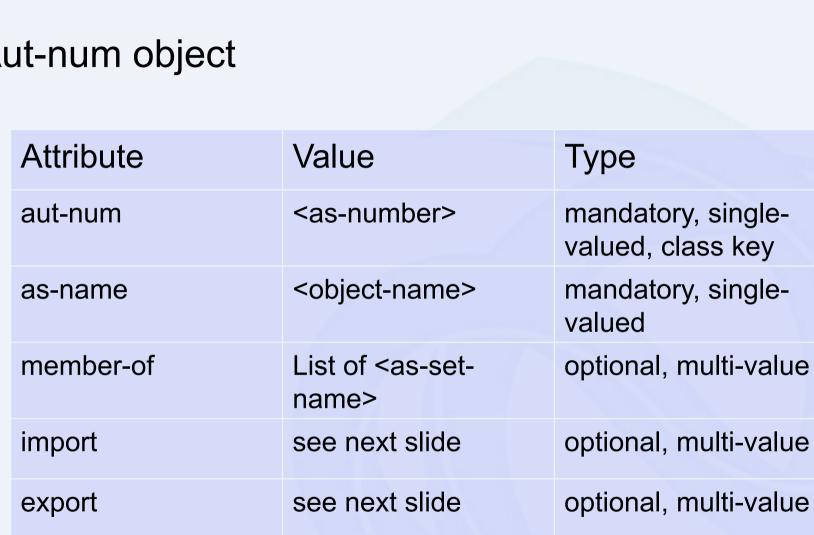
- Review of some of RR objects
- Useful queries
- Address prefix range operator
- AS-path regular expression
- Syntax of policy actions and filters

🖉 APNIC

RPSL

Purpose of RPSL

- Allows you to specify your routing configuration in the public IRR
 - Allows you to check "Consistency" of policies and announcements
- Gives the opportunity to consider the policies and configuration of others
- There are required syntax and semantics which need to be understood before using RPSL



RR objects review

Aut-num object

📎 APNIC

Aut-num object import attribute

- Each import policy expression is specified using an import attribute
- Syntax

import: from <peering-1> [action <action-1>]

from <peering-N> [action <action-N>]
accept <filter>

The action specification is optional.

- Semantics
 - the set of routes that are matched by <filter> are imported from all the peers in <peerings>
 - importing routes at <peering-M>, <action-M> is executed

📎 APNIC

Aut-num object export attribute

- Each export policy expression is specified using an export attribute
- Syntax

```
export: to <peering-1> [action <action-1>]
```

to <peering-N> [action <action-N>] announce <filter>

The action specification is optional

- Semantics
 - the set of routes that are matched by <filter> are exported to all the peers specified in <peerings>
 - exporting routes at <peering-M>, <action-M> is executed

📎 APNIC



RR objects review

• route object

Attribute	Value	Туре
route	Prefix of the InterAS route	mandatory, single- valued, class key
origin	<as-number> originates the route</as-number>	mandatory, single- valued
member-of	List of <route-set- name></route-set- 	optional, multi-value
mnt-routes	see slide# 40	optional, multi-value



RR object review

• As-set object

Attribute	Value	Туре
as-set	<object-name></object-name>	mandatory, single- valued, class key
members	List of <as-numbers> or <as-set-names></as-set-names></as-numbers>	optional, multi-value
Mbrs-by-ref	List of <mntner-names></mntner-names>	optional, multi-value

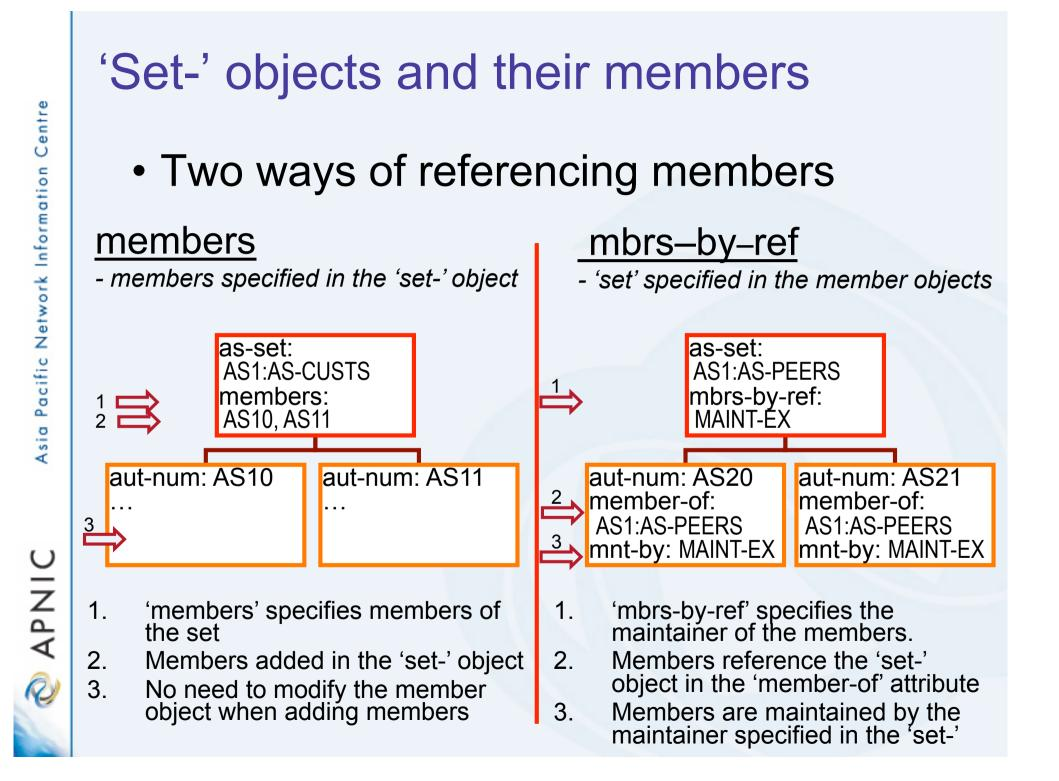
As-set attribute starts with "as-"

RR object review

Route-set object

Attribute	Value	Туре
route-set	<object-name></object-name>	mandatory, single- valued, class key
members	List of <address-prefix- range> or <route-set- name><range-operator></range-operator></route-set- </address-prefix- 	optional, multi-value
Mbrs-by-ref	List of <mntner-names></mntner-names>	optional, multi-value

• Route-set attribute starts with "rs-"



Useful IRR queries

- What routes are originating from my AS?
 whois -i origin <ASN>
 - route objects with matching origin
- What routers does my AS operate?
 whois -i local-as <ASN>
 - inet-rtr objects with a matching local-as
- What objects are protecting "route space" with my maintainer?
 - whois -i mnt-routes <mntner>
 - aut-num, inetnum & route objects with matching mnt-routes

Useful IRR queries (cont'd)

- What '-set objects' are the objects protected by this maintainer a member of?
 - -whois -i mbrs-by-ref <mntner>
 - set objects (as-set, route-set and rtr-set) with matching mbrsby-ref
- What other objects are members of this 'set object'?

-whois -i member-of <set name>

- Objects with a matching member-of
 - provided the membership claim is validated by the mbrs-by-ref of the set.

Address prefix range operator

Operator	Meanings
۸_	Exclusive more specifics of the address prefix: E.g. 128.9.0.0/16^- contains all more specifics of 128.9.0.0/16 excluding 128.9.0.0/16
^+	Inclusive more specific of the address prefix: E.g. 5.0.0.0/8^+ contains all more specifics of 5.0.0.0/8 including 5.0.0.0/8

Address prefix operator (cont.)

Operator	Meanings
^n	n = integer, stands for all the length "n" specifics of the address prefix: E.g. 30.0.0/8^16 contains all the more specifics of 30.0.0/8 which are length of 16 such as 30.9.0.0/16
^n-m	 m = integer, stands for all the length "n" to length "m" specifics of the address prefix: E.g. 30.0.0/8^24-32 contains all the more specifics of 30.0.0/8 which are length of 24 to 32 such as 30.9.9.96/28

AS-path regular expressions

Regular expressions

- A context-independent syntax that can represent a wide variety of character sets and character set orderings
- These character sets are interpreted according to the current The Open Group Base Specifications (IEEE)
- Can be used as a policy filter by enclosing the expression in "<" and ">".

AS-path regular expression

Operator	Meanings
<as3></as3>	Route whose AS-path contains AS3
<^AS1>	Routes whose AS-path starts with AS1
<as2\$></as2\$>	Routes whose AS-path end with AS2
<^AS1 AS2 AS3\$>	Routes whose AS-path is exactly "1 2 3"
<^AS1.*AS2\$>	AS-path starts with AS1 and ends in AS2 with any number ASN in between
<^AS3+\$>	AS-path starts with AS3 and ends in AS3 and AS3 is the first member of the path and AS3 occurs one or more times in the path and no other AS can be present in the path after AS3



AS-path regular expression (cont.)

Operator	Meanings
<as3 as4></as3 as4>	Routes whose AS-path is with AS3 or AS4
<as3 as4=""></as3>	Routes whose AS-path with AS3 followed by AS4



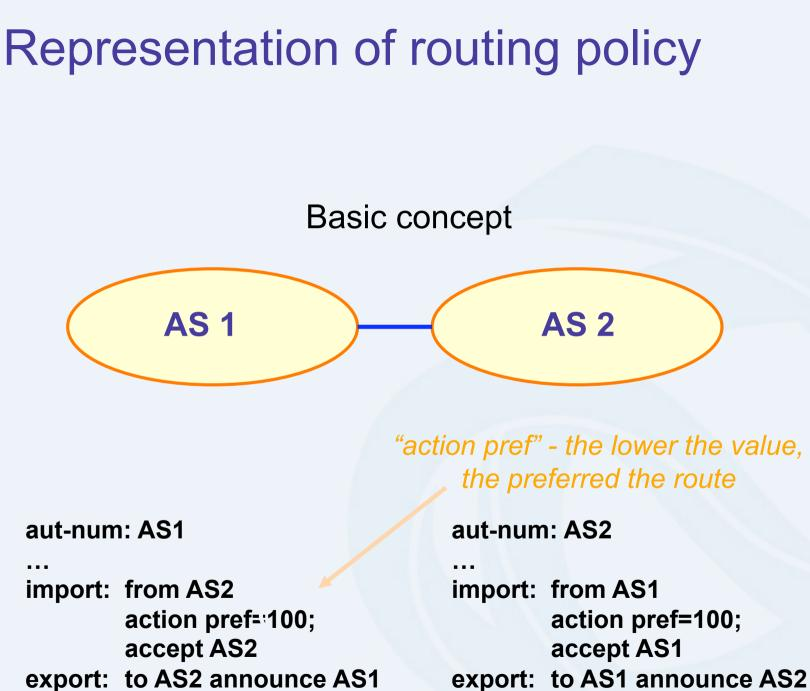


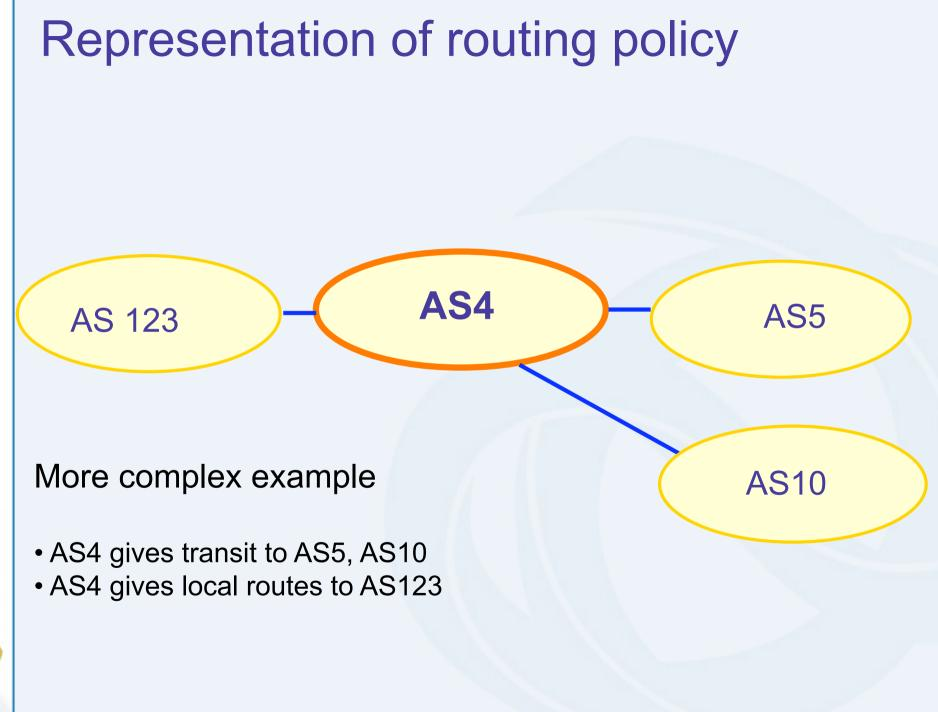
Using RPSL in practice

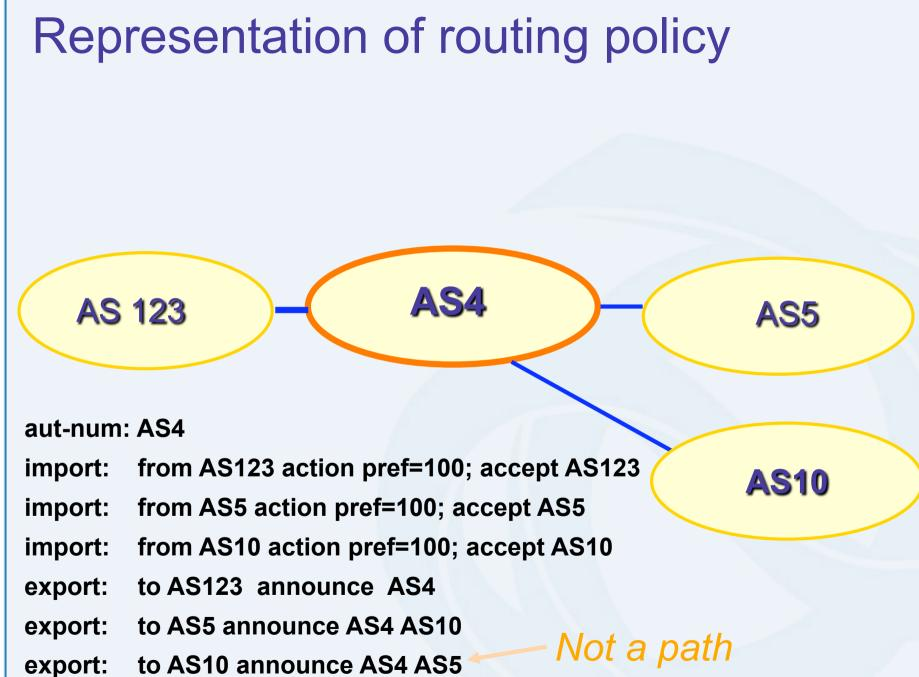
Overview

- Review examples of routing policies expression
 - Peering policies
 - Filtering policies
 - Backup connections

🙋 APNIC

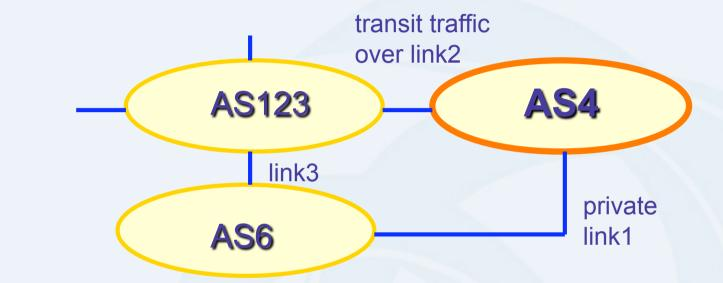






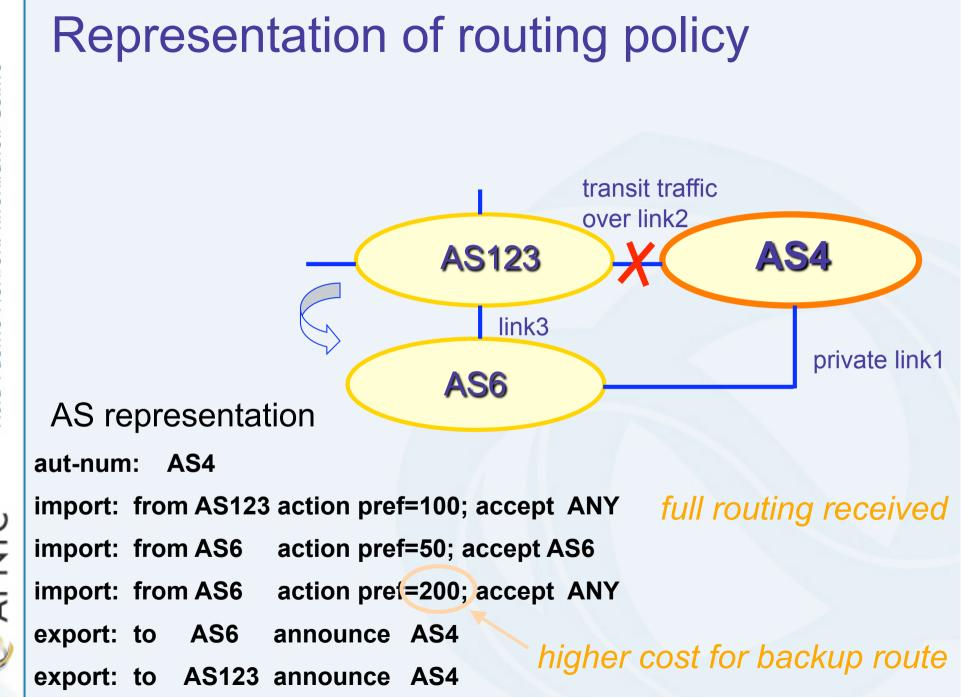
APNIC 📀

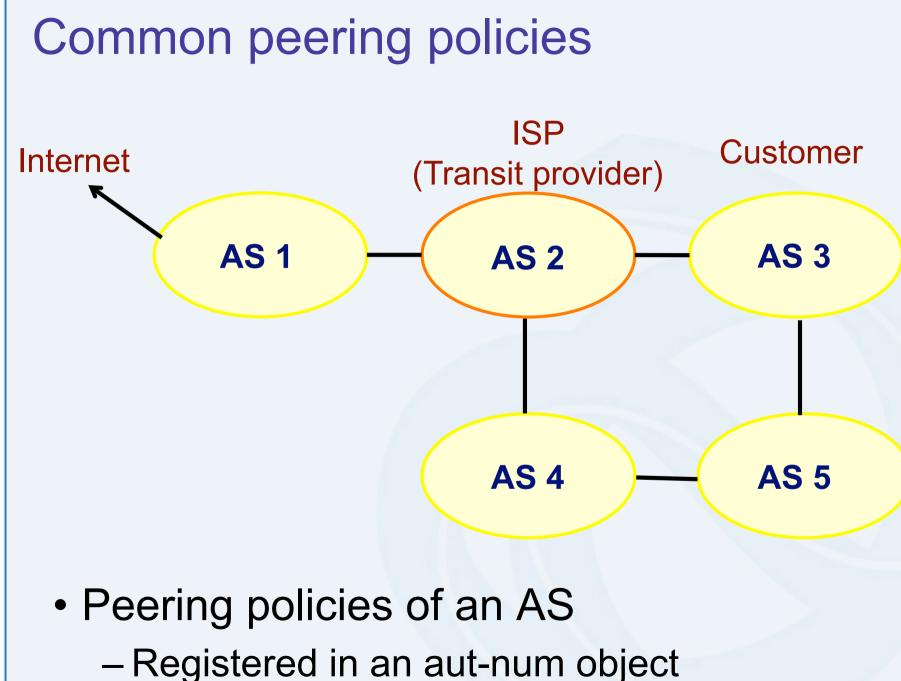
Representation of routing policy



More complex example

- AS4 and AS6 private link1
- AS4 and AS123 main transit link2
- backup all traffic over link1 and link3 in event of link2 failure





Asia Pacific Network Information Centre

Common peering policies

 Policy for AS3 in the AS2 aut-num object

aut-num: AS2 SAMPLE-NET as-name: Sample AS dsescr: from AS1 accept ANY import: from AS3 accept <^AS3+\$> import: to AS3 announce ANY export: to AS1 announce AS2 AS3 export: admin-c: **CW89-AP CW89-AP** tech-c: MAINT-SAMPLE-AP mtn-by: changed: sample@sample.net

ISP customer – transit provider policies

 Policy for AS3 and AS4 in the AS2 aut-num object

aut-num: import: import: import: export: export: export: AS2 from AS1 accept ANY from AS3 accept <^AS3+\$> from AS4 accept <^AS4+\$> to AS3 announce ANY to AS4 announce ANY to AS1 announce AS2 AS3 AS4

AS-set object

Describe the customers of AS2

as-set: members: changed: source: AS2:AS-CUSTOMERS AS3 AS4 <u>sample@sample.net</u> APNIC

Aut-num object referring as-set object

aut-num: import: import:

export: export:

n: AS2 from AS1 accept ANY from AS2:AS-CUSTOMERS accept <^AS2:AS-CUSTOMERS+\$> to AS2:AS-CUSTOMERS announce ANY to AS1 announce AS2 AS2:AS-CUSTOMERS

🗞 APNIC

aut-num:	AS1
import:	from AS2 accept <^AS2+AS2:AS-
	CUSTOMERS+\$>
export:	

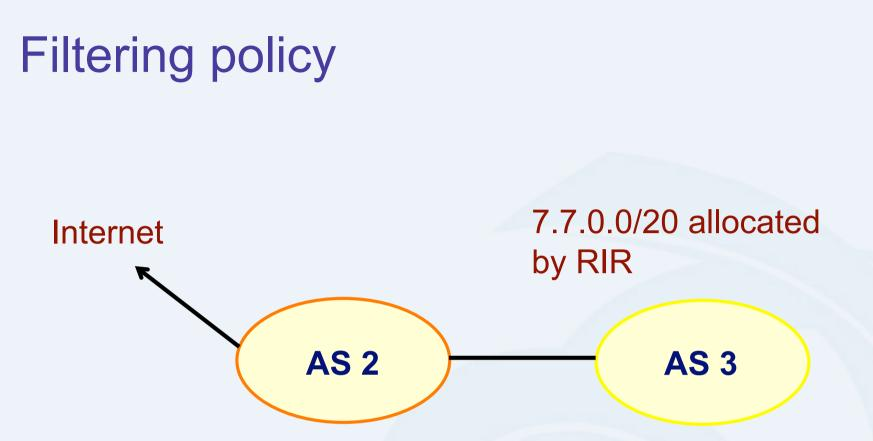
<

Centre

🖉 APNIC

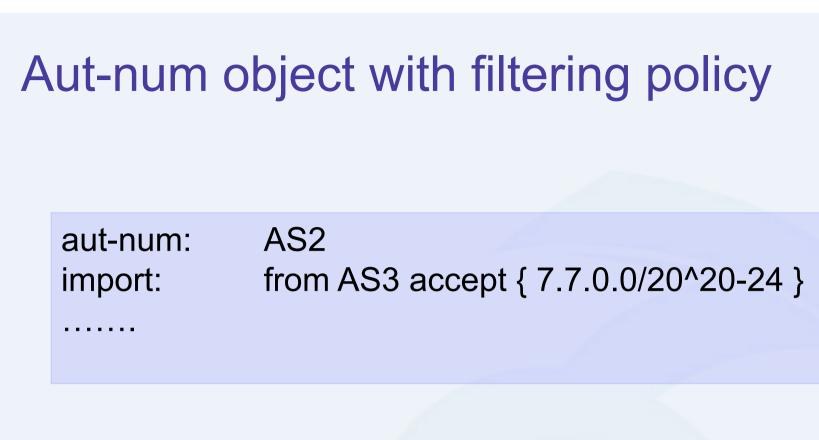
Express filtering policy

- To limit the routes one accepts from a peer
 - To prevent the improper use of unassigned address space
 - To prevent malicious use of another organisation's address space



AS3 wants to announce part or all of 7.7.0.0/20 the global Internet.

AS2 wants to be certain that it only accepts announcements from AS3 for address space that has been properly allocated to AS3.



For an ISP with a growing or changing customer base, this mechanism will not scale well.

Route-set object can be used.

route-set: source:

AS2:RS-ROUTES:AS3 members: 7.7.0.0/20^20-24 changed: sample@sample.net APNIC

Specifies the set of routes that will be accepted from a given customer

Set names are constructed hierarchically:

(AS2 : RS-ROUTES : (AS3)

indicates whose sets these are

indicates peer AS

Filter configuration using route-set – AS2

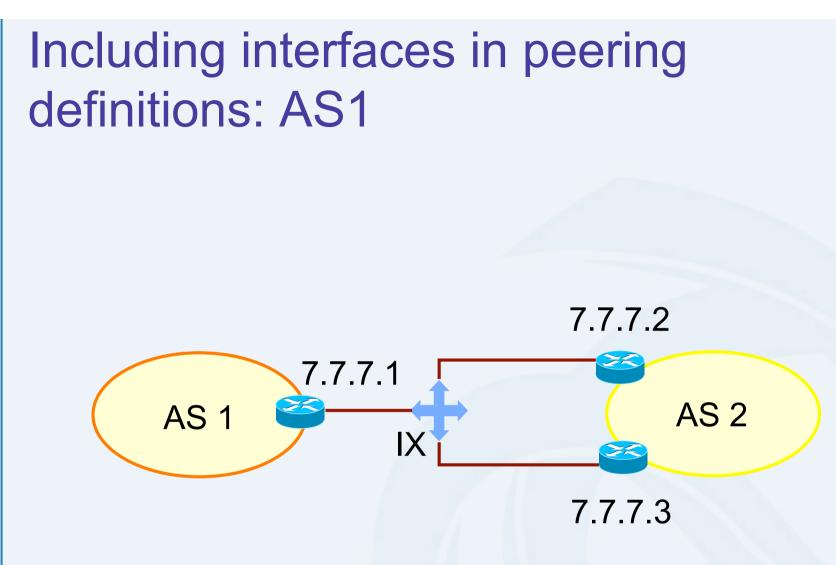
import: import: import: export: export:

from AS1 accept ANY from AS3 accept AS2:RS-ROUTES:AS3 from AS4 accept AS2:RS-ROUTES:AS4 to AS2:AS-CUSTOMERS announce ANY to AS1 announce AS2 AS2:AS-CUSTOMERS

RPSL allows the peer's AS number to be replaced by the keyword PeerAS

APNIC 🖉

import: from AS2:AS-CUSTOMERS accept AS2:RS-ROUTES:PeerAS



Asia Pacific Network Information Centre

APNIC 📀

How to define AS1's routing policy by specifying its boundary router?

Including interfaces in peering definitions: AS1 (cont.)

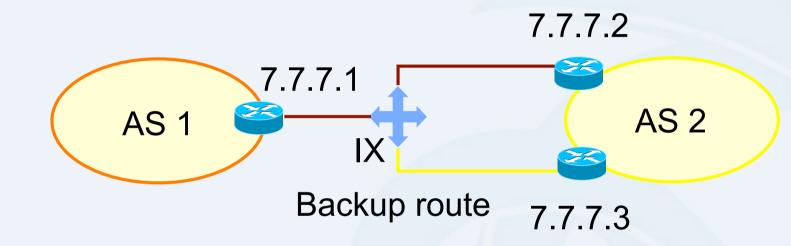
aut-num: AS1 import: from AS2 at 7.7.7.1 accept <^AS2+\$>

AS1 may want to choose to accept:

- only those announcements from router 7.7.7.2
- discard those announcements from router 7.7.7.3

aut-num: AS1 import: from AS2 7.7.7.2 at 7.7.7.1 accept <^AS2+\$>

Describing simple backup connections: AS1



How to define AS1's routing policy of its backup route?

Use preference

🔌 APNIC

Describing simple backup connections: AS1 (cont.)

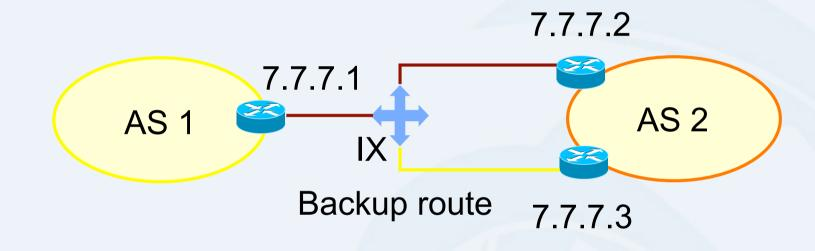
aut-num: AS1 import: from AS2 7.7.7.2 at 7.7.7.1 action pref=10; from AS2 7.7.7.3 at 7.7.7.1 action pref=20; accept <^AS2+\$>

Use of pref

- pref is opposite to local-pref
- Smaller values are preferred over larger values

🖉 APNIC

Describing simple backup connections: AS2



How to define AS2's routing policy of AS1's backup route?

multi exit discriminator metric (med) can be used

🔌 APNIC

Describing simple backup connections: AS2 (cont.)

aut-num: AS2 export: to AS1 7.7.7.1 at 7.7.7.2 action med=10; to AS1 7.7.7.1 at 7.7.7.3 action med=20; announce <^AS2+\$>

Use of med

Suitable for load balancing including backups

🖉 APNIC

Summary



What we discussed

- APNIC Whois database recap
- What is IRR and Why use it
- How to use the Routing Registry
- Benefit of using IRR
- Using RPSL in practice

Usage: preliminary work for your AS

- Enter in the APNIC RR
 - Or in your own RR database
- Create person and mntner objects
- Describe policy in your aut-num object
- Identify IP prefixes associated with your AS
 - Create route objects in the database
 - Create route-set objects
- Crete various as-set objects, to group different categories of neighbours
- Create RtConfig template files
- Run RtConfig periodically to produce (parts of)
 router configuration file

APNIC 🖉





Thank you! ©